# THOMAS BROWN

ESTATES



# 28 Albert Road, St. Mary Cray, BR5 4AF

- 2 Double Bedroom End of Terrace Cottage
- Well Located for Orpington High Street & Station

# Asking Price: £318,500

- South Facing Garden
- Rear Extended










Thomas Brown Estates are delighted to offer this two double bedroom extended terraced property, situated in a convenient location in Orpington for Orpington High Street, local stations and Nugent Shopping Centre. The accommodation comprises; entrance hall, lounge/dining room, fitted kitchen and a bathroom to the ground floor. To the first floor are two double bedrooms. Externally there is on street parking to the front and a private garden with brick built storage to the rear. The property benefits from double glazing and a central heating system. Albert Road is within a mile of St. Mary Cray mainline station and is well located for Orpington High Street, local schools, local shops and bus routes. Please call Thomas Brown Estates to arrange an appointment to view.







#### **ENTRANCE HALL**

Wooden door to side, loft access, tiled flooring, radiator.

#### LOUNGE

 $13'\,05'' \times 10'\,11''$  ( $4.09\,m \times 3.33\,m$ ) Two double glazed windows to front, understairs storage cupboard, wood flooring, radiator.

#### **KITCHEN**

10' 10" x 9' 09" (3.3m x 2.97m) Range of matching wall and base units with worktops over, composite sink with mixer tap, freestanding oven, plumbing for washing machine, space for fridge/freezer, tiled splashback, double glazed window to rear, tiled flooring.

#### **BATHROOM**

8' 04" x 7' 05" (2.54m x 2.26m) Low level WC, pedestal wash hand basin, bath, double glazed window to side.

### STAIRS TO FIRST FLOOR LANDING

Wooden stairs, airing cupboard, loft access.

### BEDROOM 1

 $10'\ 10''\ x\ 10'\ 10''\ (3.3m\ x\ 3.3m)$  Double glazed window to front, wood flooring, radiator.

### BEDROOM 2

 $9'09" \times 7'03"$  (2.97m x 2.21m) (plus recess  $3'09 \times 3'07$ ) Double glazed window to rear, wood flooring, radiator.

## OTHER BENEFITS INCLUDE:

## SOUTH FACING GARDEN

 $35^{\prime}\,0^{\prime\prime}$  (10.67m) (approx.) Patio area with rest laid to lawn.

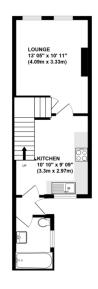
#### GARDEN ROOM

10' 0" x 7' 0" (3.05m x 2.13m) (approx.)

### DOUBLE GLAZING

CENTRAL HEATING SYSTEM

GROUND FLOOR 417 sq.ft. (38.7 sq.m.) ap 1ST FLOOR 273 sq.ft. (25.3 sq.m.) approx



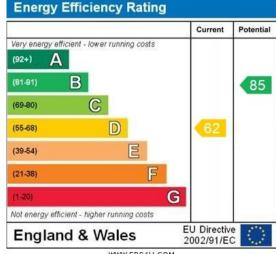




TOTAL FLOOR AREA: 690 sq ft (64.1 sq m.) anni



Construction: Standard Council Tax Band: C



WWW.EPC4U.COM

No statement in these details is to be relied upon as representation of fact, and purchasers should satisfy themselves by inspection or otherwise as to the accuracy of the statements contained within. These details do not constitute any part of any offer or contract. Thomas Brown Estates and their employees and agents do not have any authority to give warranty or representation whatsoever in respect of this property. These details and all statements herein are provided without any responsibility on the part of Thomas Brown Estates or the vendors.

Thomas Brown Estates have not tested the equipment or central heating system mentioned in these particulars and the purchasers are advised to satisfy themselves as to the working order and condition.

Measurements: Great care is taken when measuring, but measurements should not be relied upon for ordering carpets, equipment, etc.

The Laws of copyright protect this material. The Owner of the copyright is Thomas Brown Estates. This property sheet forms part of our database, and is protected by the database right and copyright laws. No unauthorised copying or distribution without permission.

Registered Office: Lawrence & Co, 94 Brook Street, Erith, D A8 1JF. Registered in England no. 6048974

285 High Street Orpington Kent **BR6 0NN** 

Tenure: Freehold

www.thomasbrownestates.co.uk sales@thomasbrownestates.co.uk

01689 884444

Telephones Manned: Mon-Fri: 8am - 8pm

8am - 5pm Sat: Sun: 10am - 4pm

